Unaccompanied and separated children and young people 22nd June 2021

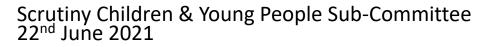
 \mathbf{O}



Scrutiny Children & Young People Sub-Committee

Key Messages

- Croydon could absorb the needs of 0.07% of the child population into the existing service like any other Local Authority. 66 children would equate to just over 4 social workers
- Croydon needs to accept no new under 18's until numbers naturally reduce. The NTS needs to be mandatory
- The consequence of 3 or 4 times above the 0.07% over many years is the high number of care leavers who were formally unaccompanied children, where the gap in grant funding is greatest
- If additional savings have to be made this will compromise the council's ability to provide safe statutory services to <u>all</u> children and families
- Improved efficiency for children looked after and care leavers' accommodation will reduce the costs of care for all children and young people. However this is unlikely to have an impact in the short term





Unaccompanied children

- The Home Office Asylum Intake Unit at Lunar House is a national point of entry for unaccompanied children, and Croydon has taken responsibility for the large number of unaccompanied children presenting there for many years
- Croydon has provided good care and support, building up practice expertise with a regional and national reputation
- The National Transfer Scheme (NTS) is a voluntary arrangement administered by the Home Office to share responsibility for unaccompanied children fairly across the country. The NTS sets a threshold of 0.07% of a borough's child population. In Croydon this would be 66 children
- For at least 15 years the majority of London boroughs have agreed to a voluntary pan-London rota. Administered by Croydon and supported by London Asylum Seekers Consortium hosted in Westminster, participating boroughs accept over 16s arriving at Lunar House, with Croydon taking responsibility for under 16's
- The Home Office grant is not intended to be full cost recovery. It is assumed that the needs of a relatively small number of children (up to 0.07% of the child population) can be absorbed into the 'business as usual'
- The funding gap increases as children turn 18; former unaccompanied children make up almost 60% of care leavers



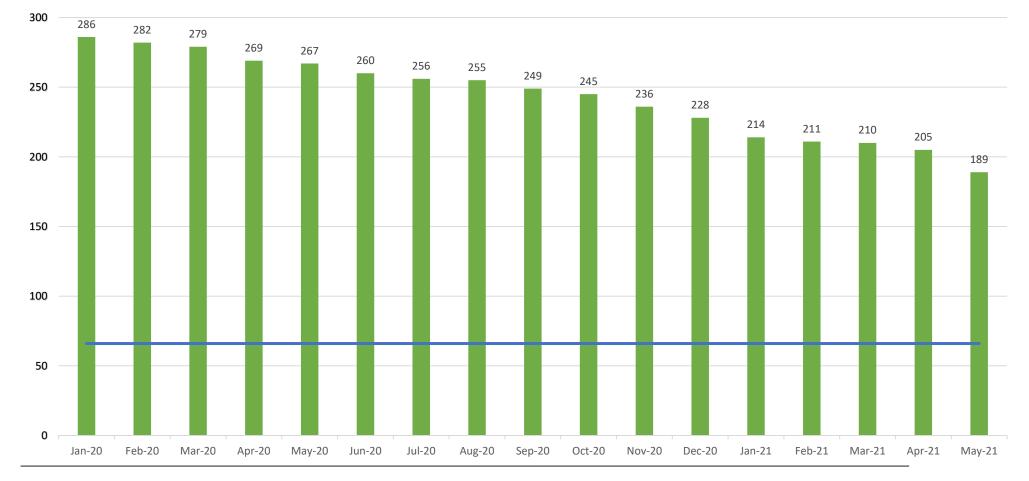
Unaccompanied asylum seeking children



| Local Authority | Population of 0-17 year olds ONS mid-2019 estimate | Unaccompanied asylum seeking children looked after at 31 March 2019-20 | % of 0-17 population who are UASC | Government 0.07% quota | Number of UASC +/- Government 0.07% quota |
|------------------------------------|---|---|-----------------------------------|---------------------------|--|
| Croydon | 94,931 | 270 | 0.28% | 66 | 204 |
| Portsmouth | 43,756 | 99 | 0.23% | 31 | 68 |
| Westminster | 48,791 | 89 | 0.18% | 34 | 55 |
| Islington | 42,424 | 67 | 0.16% | 30 | 37 |
| Selihull | 47,549 | 69 | 0.15% | 33 | 36 |
| Mammersmith & Fulham | 37,032 | 51 | 0.14% | 26 | 25 |
| Wammersmith & Fulham Millingdon | 74,077 | 102 | 0.14% | 52 | 50 |
| Ev erpool | 96,052 | 130 | 0.14% | 67 | 63 |
| Kent | 343,839 | 426 | 0.12% | 241 | 185 |
| Camden | 52,407 | 52 | 0.10% | 37 | 15 |
| Manchester | 122,914 | 115 | 0.09% | 86 | 29 |
| Waltham Forest | 66,757 | 57 | 0.09% | 47 | 10 |
| Lambeth | 62,085 | 52 | 0.08% | 43 | 9 |
| Newham | 86,068 | 72 | 0.08% | 60 | 12 |
| Haringey | 59,847 | 47 | 0.08% | 42 | 5 |
| Brent | 77,687 | 61 | 0.08% | 54 | |
| Enfield | 84,309 | 64 | 0.08% | 59 | 5 |

Source: DfE LAC statistics 2019/20 ONS Mid Year Estimates

Unaccompanied children – numbers in care over time



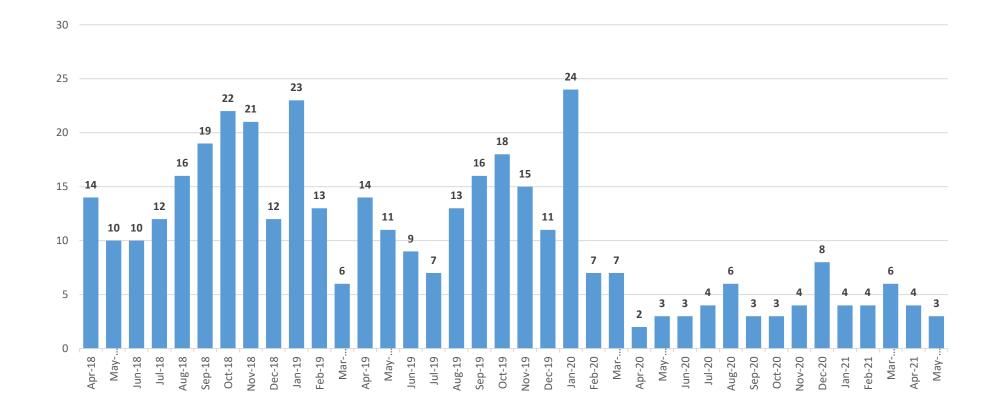
Unaccompanied Children numbers January 2020- May 2021

Scrutiny Children & Young People Sub-Committee 22nd June 2021



Unaccompanied children – monthly new arrivals

Number of new CLA who are UASC Apr 18 to May 21



CROYDON www.croydon.gov.uk

Support for Croydon from London and central government

- Out borough placements boroughs have agreed to the transfer of care arrangements for 21 children
- Extension of the pan-London rota to under 16's for 3 months 26 boroughs have agreed from 1st June 2021
- 5 children transferred to councils outside of London through the NTS by the Home Office
- Secondment of the highly successful age assessment team to the Home Office for a year in the first instance to work on a regional footing
- Financial contribution from the Home Office to the duty social work presence at Lunar House
- Virtual immigration meetings to expedite decisions for children and young people
- Child-centred planning and collaborative working across London boroughs where there is a change of care responsibilities



Consequences for all children and young people in Croydon

- The capitalisation direction means Croydon has to balance the budget. Additional savings would need to be found on top of the existing MTFS savings
- The projected budget gap of over £4m is the equivalent of the over 70 social workers
 - This level of saving would compromise the council's ability to discharge it's statutory duties to all children, young people and families in Croydon



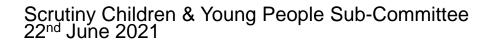
The consequence of care, in summary...

| Scenario: reduction of 40 UASC and no new entrants | 2021/22 | 2022/23 | 2023/24 | Total |
|---|---------|---------|---------|--------|
| Cases: | | | | |
| < 18 | 170 | 81 | 66 | |
| > 18 | 476 | 522 | 509 | |
| | | | | |
| Net cost £'000: | 5,246 | 5,652 | 5,507 | 16,405 |
| Net effect of case reduction | -150 | -732 | -1,242 | -2,124 |
| Age Assessment Team | -321 | -69 | | -391 |
| Daily Home Office Duty | -204 | -204 | -204 | -613 |
| Net cost £'000: | 4,571 | 4,646 | 4,061 | 13,278 |



The consequence of care, in detail...

| Scenario: reduction of 40 UASC and no new entrants | 2021/22 | 2022/23 | 2023/24 |
|--|---------|---------|---------|
| Cases: | | | |
| < 18 | 170 | 81 | 66 |
| > 18 | 476 | 522 | 509 |
| Costs £' | £'000 | £'000 | £'000 |
| Staffing | 1,947 | 2,032 | 1,996 |
| Internal Recharges | 1,568 | 1,462 | 1,396 |
| Placements | 13,596 | 9,675 | 8,337 |
| Legal | 585 | 640 | 625 |
| Corporate Recharges | 1,694 | 1,580 | 1,508 |
| Sub-total Expenditure | 19,390 | 15,389 | 13,863 |
| Home Office Grant | -14,819 | -10,743 | -9,802 |
| Net Expenditure | 4,571 | 4,647 | 4,061 |





2019/20 Benchmarking – London Boroughs

| | UASC | | 2019/20 Costs / UASC | | Brent | 61 | | - | 46, |
|----------------|-----------------------|--------------|----------------------|-------------|------------------------|-----|------------------|--------|---------------------------------------|
| London Borough | numbers (Mar 2020) | Unit Cost | Employee Cost | Other Costs | Ealing | 43 | 46,508 40,558 | 7 233 | · · · · · · · · · · · · · · · · · · · |
| Southwark | 44 | 135,091 | - | 135,091 | Islington | 67 | 39,448 | | . 39, |
| Croydon | 270 | 95,141 | 16,533 | 78,607 | Haringey | 47 | 38,085 | 64 | 38, |
| Greenwich | 43 | 86,512 | | 86,512 | Kingston upon Thames | 27 | | _ | . 30,- |
| Havering | 31 | 81,548 | 9,613 | 71,935 | | | 30,407 | | |
| Wandsworth | 37 | 74,459 | 12,919 | 61,541 | Bexley | 33 | 28,909 | - | 28,9 |
| Newham | 72 | 72,611 | 4,694 | 67,917 | Hillingdon | 102 | 18,922 | 13,147 | 5,7 |
| Merton | 29 | 69,931 | - | 69,931 | Barnet | 65 | 10,692 | - | 10,6 |
| Lewisham | 49 | 63,429 | 9,510 | 53,918 | Hammersmith and Fulham | 51 | 7,569 | 961 | 6,6 |
| Bromley | 22 | 63,136 | 8,364 | 54,773 | Redbridge | 47 | 362 | - | 3 |
| Richmond | 24 | 54,458 | - | 54,458 | Barking and Dagenham | 39 | 502 | C | |
| Camden | 52 | 52,712 | 404 | 52,308 | City of London | 0 | | - | |
| Sutton | 21 | 51,571 | - | 51,571 | Enfield | 64 | - | | |
| Harrow | 37 | 51,189 | 14,297 | 36,892 | | | - | | |
| Lambeth | 52 | 50,673 | 6,192 | 44,481 | Hackney | 45 | - | - | |
| Westminster | 89 | 50,607 | 3,933 | 46,674 | Kensington and Chelsea | 0 | - | - | |
| Hounslow | 46 | 49,326 | | 49,326 | Tower Hamlets | 38 | - | | |
| | I | | | | Waltham Forest | 57 | | - | |



Benchmarking - Limitations

| 2019/20 Costs / UASC (< 18) = 270 | | | | |
|--------------------------------------|--------|----------|--------|--|
| Croydon | Direct | Indirect | Total | |
| Employee Costs | 10,585 | 5,948 | 16,533 | |
| Other Costs | 72,170 | 6,437 | 78,607 | |
| Total | 82,756 | 12,385 | 95,141 | |

| 2019/20 Costs / Asylum Seeking Children and Young People (< 18 & > 18) = 784 | | | | | |
|--|--------|----------|--------|--|--|
| Croydon | Direct | Indirect | Total | | |
| Employee Costs | 3,645 | 2,048 | 5,694 | | |
| Other Costs | 24,855 | 2,217 | 27,071 | | |
| Total | 28,500 | 4,265 | 32,765 | | |



Scrutiny Children & Young People Sub-Committee 22nd June 2021

Additional indirect costs not included and not quantified:

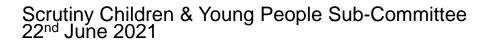
- Education
 - School places
 - Controlling Migration Fund
 - > DSG
- Health
 - Immediate and often urgent physical and mental health needs
 - Capacity to meet all children and young people's needs

NTS Update

- Proposals for a voluntary national rota system announced on 10th June 2021 as the new NTS which is hoped will begin operation in July 2021
- All LAs to receive an uplift of £30 per week to £270 for care leavers back dated to 1st April for young people who fall within the Home Office Grant Funding eligibility criteria
- Initial estimates are an additional £547,500 per annum for Croydon
- Not all former UASC care leavers are Home Office grant funded including those who:
 - > are in hospital
 - > are in custody
 - are all appeals rights exhausted (ARE)
 - > are over 21 and not in education but have immigration status
 - those with no current immigration status
- A £3m exceptions fund to support local authorities facing legal costs relating to age assessment challenges or experiencing exceptional costs. Details yet to be provided



CYP Accommodation Benchmarking Summary





Results – Summary of IFA – Placements sourced in 2020

Generally speaking, the boroughs that report cheaper prices than us have, or have only recently, ended internal frameworks which have held prices down for 4-5 years. This is generally the legal life span of a framework.

Most of those boroughs buying new placements on the more open market from 2020 onwards are finding a similar issue to Croydon in terms of pricing.

The comparison to actual placements made on a spot purchased basis, and London Care Services in 2020 with these boroughs, shows that rates are broadly in line with what we were quoted on the APPA

| Borough | Average fee (Nov 2020) |
|-----------|------------------------|
| Sutton | £900 |
| Croydon | £946 |
| Lewisham | £950 |
| Lambeth | £1050 |
| Bexley | £1100 |
| Greenwich | £1150 |
| Merton | £1150 |

Results – Summary of Residential – Placements sourced in 2020

- Residential is a sellers market, similar to the housing market where providers have immense power to dictate costs to the local authority.
- SLCP data and national data shows general upward cost trends.
 Benchmarking appears to show Croydon rates are in the middle.
- Boroughs with lower rates than LBC tend to be spending more on semiindependent accommodation

| | Average fee (Nov |
|----------|------------------|
| Borough | 2020) |
| Bexley | £3800 |
| Lambeth | £4300 |
| Croydon | £4623 |
| Lewisham | £4800 |
| Sutton | £5000 |
| Merton | £5500 |

Results – Summary of Semi-independent, Current Average Fee (Jun 2021)

- We are on average spending more here than our neighbours. Though everyone is currently spending very high amounts on young people who historically should have been in residential – this has in effect led to cost shunting from the residential budgets.
- Croydon has recently closed a number of very high cost semiindependent placements, and moved a number of young people out of semi into IFA. This will leave a higher cost cohort within them, which takes the average up

| | Average Framework | Average Spot |
|-----------|-------------------|----------------|
| Borough | fee | fee |
| Greenwich | £900 | Report 0 spend |
| Sutton | £1300 | £3300 |
| Croydon | £1383 | £2242 |
| | | In excess of |
| Lewisham | £1500 | £3000 |